

### 4 years demonstrating Automated Road Transport Systems in Europe

Adriano Alessandrini DICeA – University of Florence



www.citymobil2.eu

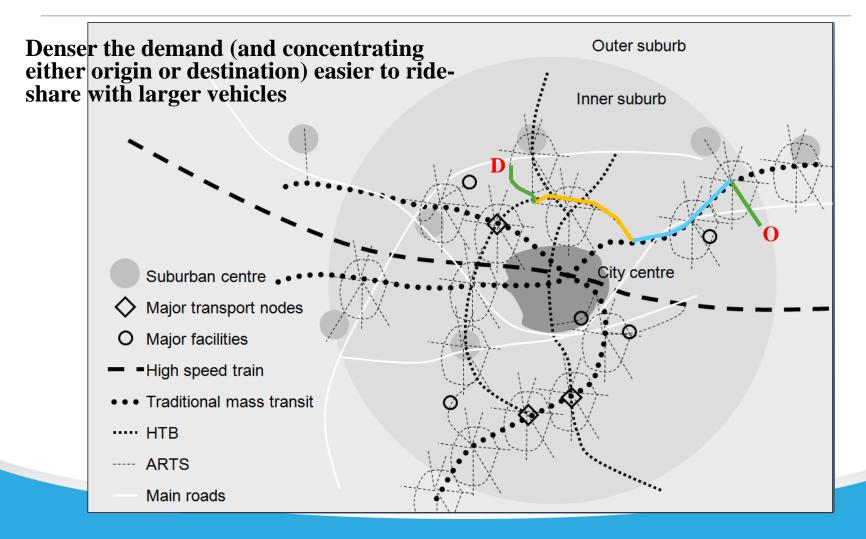
02/01/2017

#### What did we demonstrate

http://www.citymobil2.eu/en/About-CityMobil2/Overview/



### The original idea solving the last mile problem





### What CityMobil2 is

- A major European funded demonstration project
- 45 partners (7 universities and research centres, 8 technology providers, 12 cities)
- Which:
  - Demonstrated Automated Road Transport Systems for 4 years in European cities
  - Proposed a safety assessment procedure which can be applied in national legal frameworks for certification
  - Foresaw long term socio-economic effects of different automation scenarios



#### **Selected demo sites**



## How many passengers have we carried so far?

•	Oristano (Italy)	2 580
•	La Rochelle (France)	14 660
•	Lausanne (Switzerland)	7 000
•	Vantaa (Finland)	19 000
•	Trikala (Greece)	12 150
•	Antibes (France)	4 000
•	San Sebastian (Spain)	3 500

• Total

60 000+



### What did we learn?

- Full-automation is feasible today
  - Not by progressively aiding the drivers
  - Not with Google cars which pretend to rely entirely on the technology on board
  - With an integrated approach which uses a simple automation technology and careful consideration of the environment
- It opens unprecedented market possibilities
  - Last mile transport services can become profitable
  - Personalization of mobility transforms last mile transport services in service enablers



#### **ARTS Demonstrations: the tip of the iceberg**

#### **ARTS** public operation

#### **ARTS Demonstrations: the tip of the iceberg**

**ARTS** public operation

Staff training

System operational tests

System/vehicle setup

Infrastructure building/adaptation

Legal authorization

**Risk assessment/certification** 

Infrastructure design

System/route design

Transport study

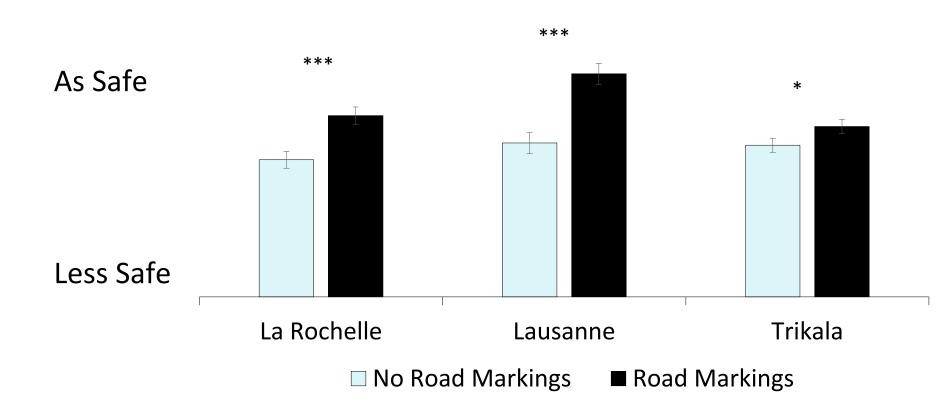
12-15 Months

## Few examples of what we learned: Safety and Priority?

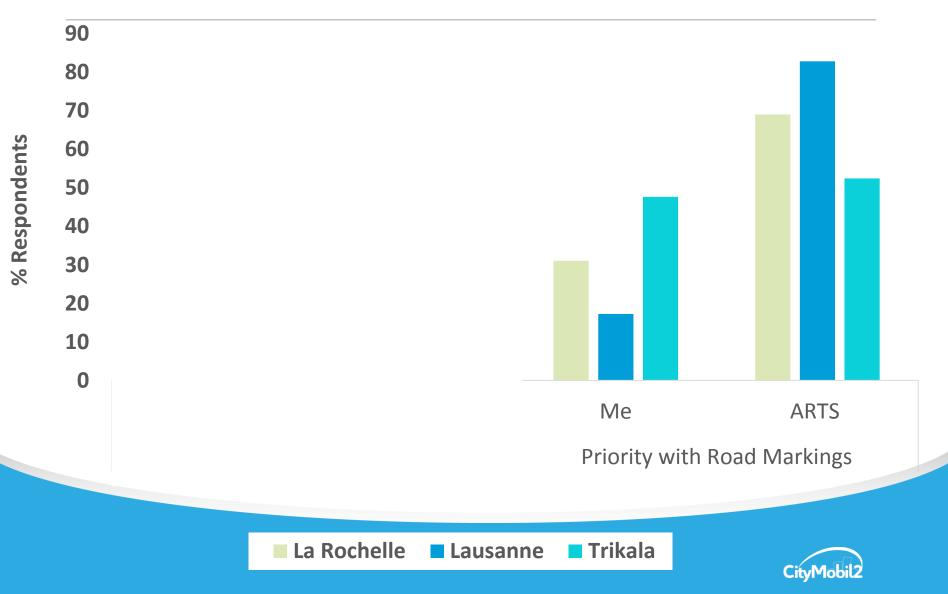


Do you feel safe?

More safe



## Who has priority?



#### How to safely integrate ARTS in cities




#### In The Netherlands these safety measures are already in palce ✓ The main routes of the TU Delft



### And in Japan

#### The mountain route to Hakone



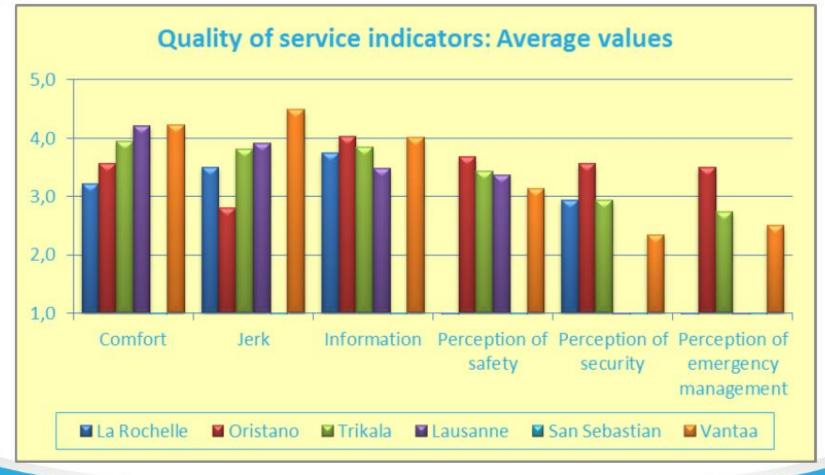


# **Overview of the results: Impact of extra-fare on the ARTS and Minibus preference shares**

		No extra-fare		Extra-fare	
		ARTS	Minibus	ARTS	Minibus
A1	La Rochelle (FR)	63%	37%	30%	70%
	Trikala (GR)	78%	22%	51%	49%
A2	Lausanne (CH)	78%	22%	26%	74%
	San Sebastian (ES)				
A3	Vantaa (FI)	30%	70%	17%	83%

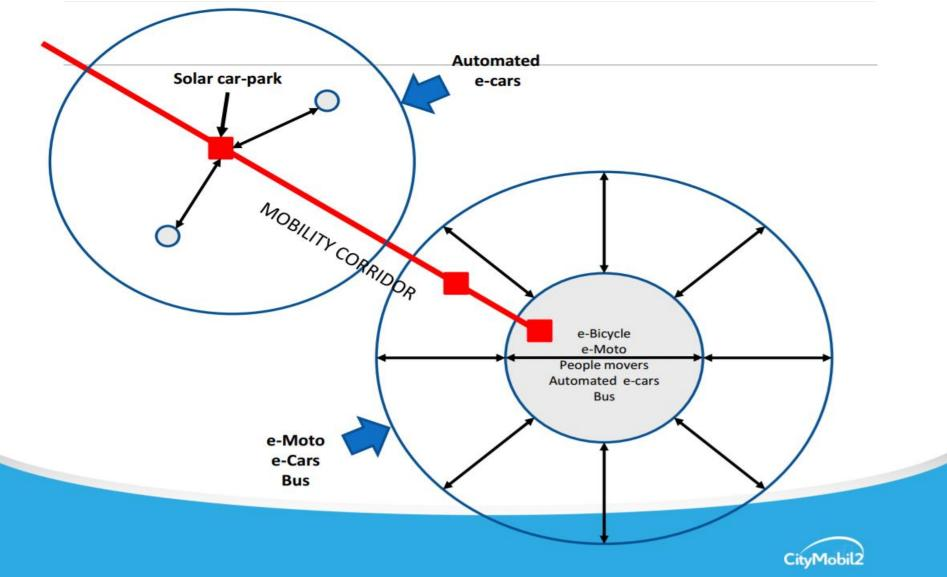


## Results: Level of satisfaction with quality of service indicators chart





## After all this learning, what can we do TODAY; what is it the «next generation transport» we can deliver?



## CityMobil2 THANKS FOR LISTENING FOR YET ANOTHER BUT LAST TIME



