





Michael Seth Wexler Copenhagenize Design Co. @copenhagenizers











Copenhagenize Design Co. @copenhagenizers

## OFFICIAL CITY BRANDING





# BUT REALLY...








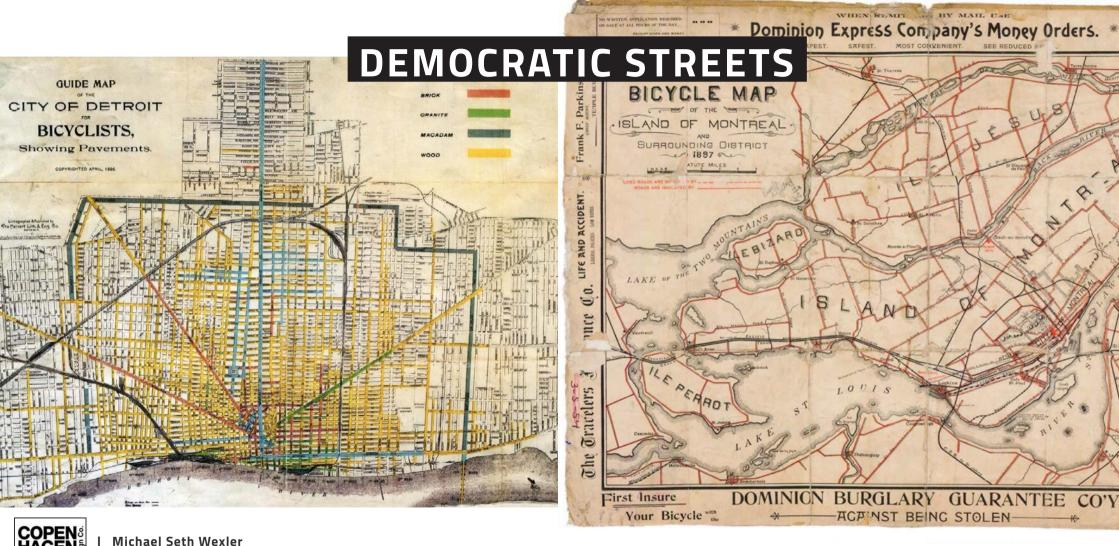


## DEMOCRATIC STREETS











Copenhagenize Design Co.


@copenhagenizers







## PARADIGM SHIFT








#### PARADIGM SHIFT

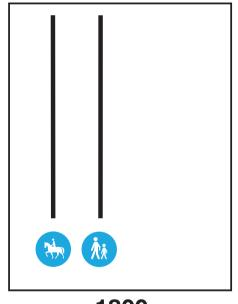
A 'jay' was a synonym for a "country bumpkin" and pedestrians who dared to challenge 7000 years of city life were labelled as such. Crosswalks were invented to funnel pedestrians into controlled zones that would allow cars dominance over the streets.

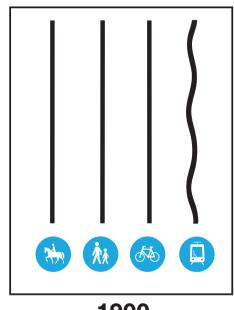


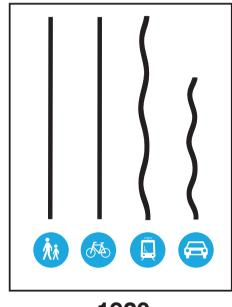


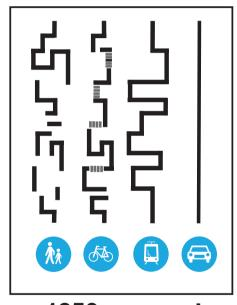
#### PARADIGM SHIFT

#### A SHORT HISTORY OF TRAFFIC ENGINEERING









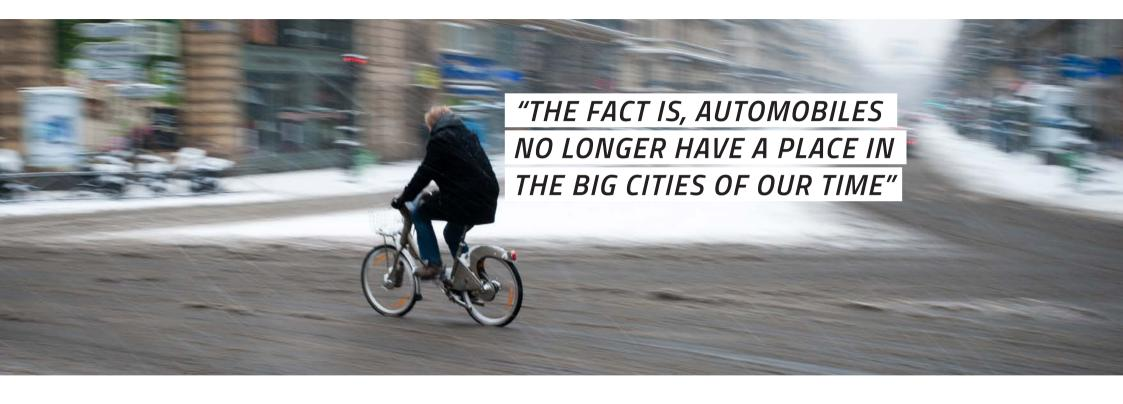
1800

1900

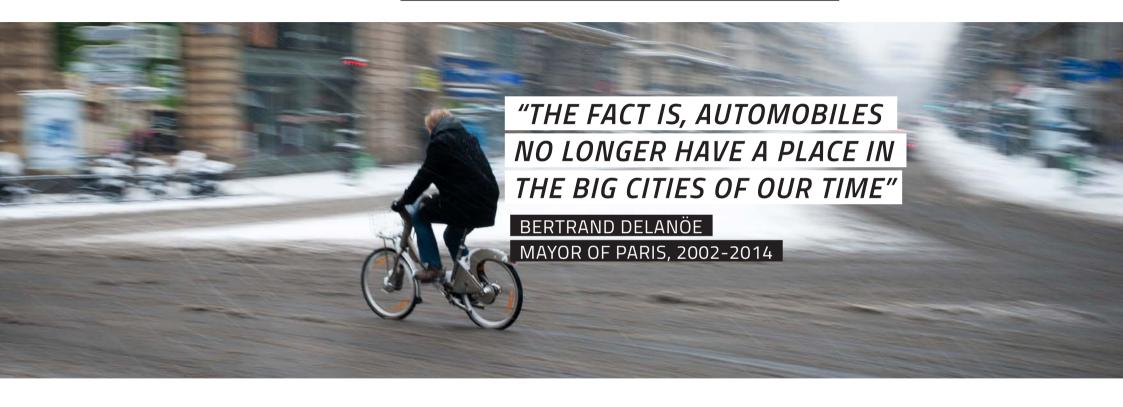
1920

**1950 - present** 

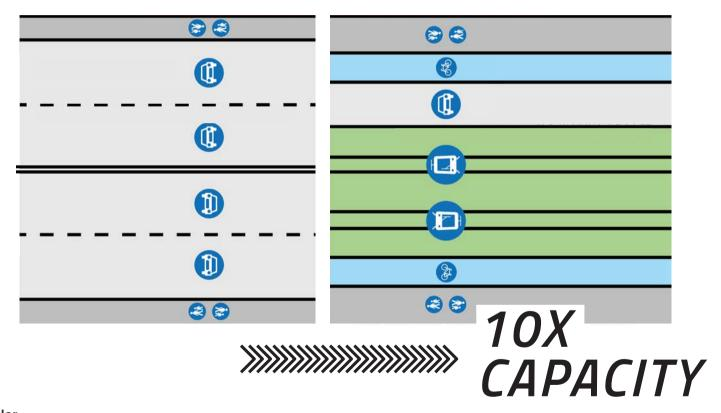
### PARADIGM (RE)SHIFT



## PARADIGM (RE)SHIFT



# CHANGE THE QUESTION FOR 21ST CENTURY MOBILITY





THE QUICKEST TRAFFIC PLANNING GUIDE YOU WILL EVER SEE. PERIOD.













#### OR TO PUT IT A DIFFERENT WAY:



How most traffic engineers see your city



How cities should be designed

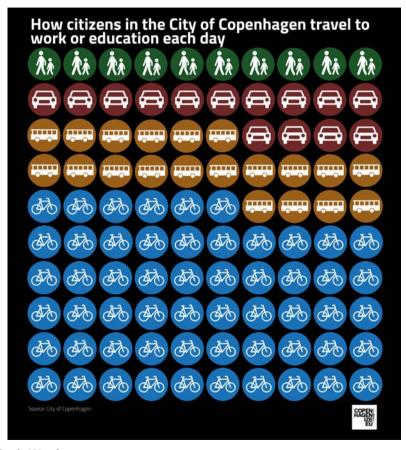


#### THE BICYCLE AS TRANSPORT





#### THE BICYCLE AS TRANSPORT



56% OF CITIZEN TRIPS

1.34 MILLION KM/DAY


74% FEEL SAFE

50/50 GENDER SPLIT









#### **ECONOMICS**

1 KM BY BIKE = +0.32 (CAD). 1 KM BY CAR = -1.10 (CAD).

**BEST PRACTICE INFRASTRUCTURE PAYS FOR ITSELF IN 5 YEARS.** 





# INTUITIVE



## THE CYCLE TRACK





## INTUITIVE?







## CARGO BIKES







Copenhagenize Design Co. @copenhagenizers

#### ACCOMMODATING CYCLING






## MICRO INFRASTRUCTURE





## MACRO INFRASTRUCTURE







COPENS HAGENS IZES EU

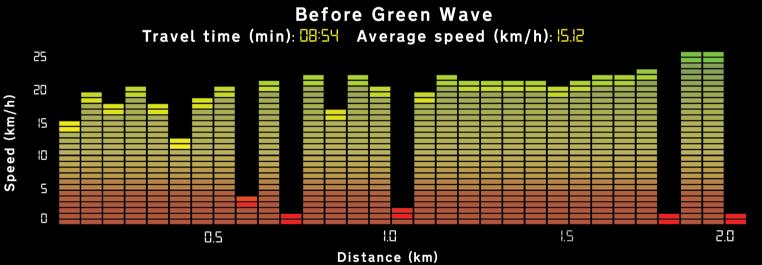
Copenhagenize Design Co.

@copenhagenizers

### THE GREEN WAVE

Bicycle commuter speed profiles
Nørrebrogade, Copenhagen





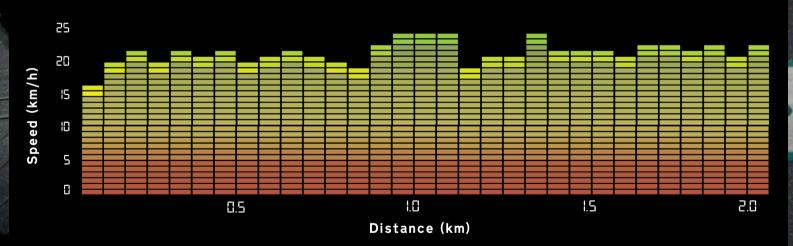


### THE GREEN WAVE

# Bicycle commuter speed profiles Nørrebrogade, Copenhagen

COPENS HAGENS IZES

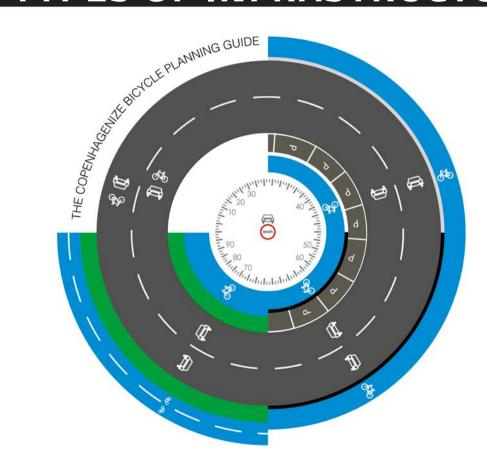
After Green Wave
Travel time (min): 26:25 Average speed (km/h): 20.72







## 4 TYPES OF INFRASTRUCTURE






# CITIES ARE WAKING UP MOTOR CITY U.S.A.





# CITIES ARE WAKING UP MOTOR CITY U.S.A.



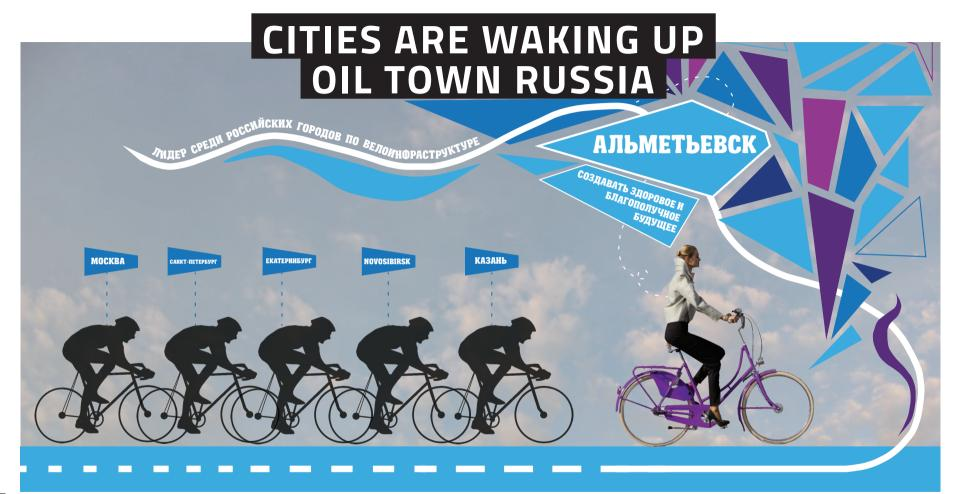


Michael Seth Wexler Copenhagenize Design Co. @copenhagenizers





Michael Seth Wexler Copenhagenize Design Co. @copenhagenizers





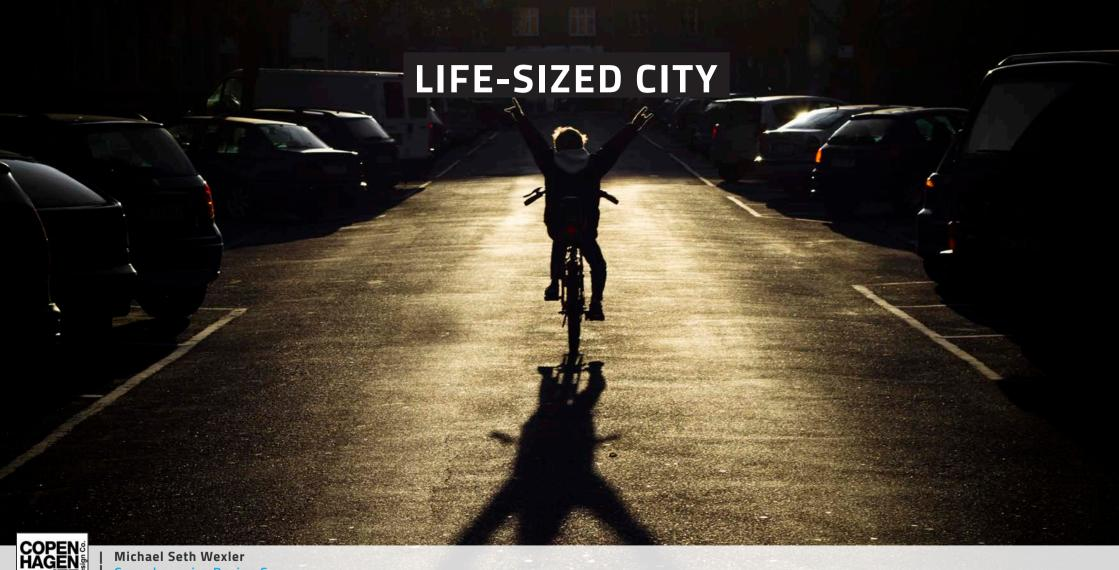






Copenhagenize Design Co.

@copenhagenizers



COPEN® HAGEN® IZE® Copenhagenize Design Co. @copenhagenizers

#### THANK YOU!

MICHAEL SETH WEXLER - URBAN DESIGNER COPENHAGENIZE DESIGN CO. MONTRÉAL, QUÉBEC

EMAIL - MICHAEL.WEXLER@COPENHAGENIZE.EU
WEBSITE - COPENHAGENIZE.EU
BLOG - COPENHAGENIZE.COM

